





Building Early Sentences Therapy



16

Listen to Learn
Homework Booklet



Homework guide

These homework packs have been designed to support the language skills your child is learning during the BEST sessions by giving them extra listening opportunities in a different setting. There is one booklet for each of the 16 BEST sessions containing the same sentences used in the session. Try to spend 5-10 minutes each day

"Let's look at some pictures together!"

(or as often as you can!) going through the booklets with your child. You can scan the QR code at the bottom for a video showing what to do and follow the tips below. Make sure your child's teacher gives you a new homework booklet after each BEST session.

- Point to each picture in turn and leave a short gap to see if your child wants to describe the
 picture, but don't ask them to describe it.
- If your child describes the picture but misses out a word or
 uses an incorrect word don't correct it. Give praise for
 any attempts and then say the correct sentence in full
 after your child has spoken. The most important thing
 is that your child hears the full sentence.

Child: "Girl sitting" Adult: "Yes! The girl is sitting."

- If your child says nothing don't prompt them, just say the full sentence.
- It is important that you do not ask your child to repeat the sentence after you have spoken.
- Your child does not have to be looking at you or at the pictures, as long as they can hear the sentence.





Set A — Laughing



The baby is laughing



The woman is laughing




The boy is laughing



The girl is laughing





The teddy is laughing

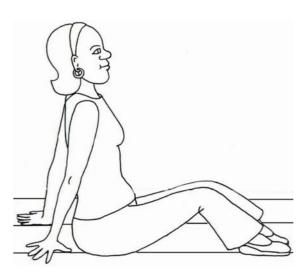


The man is laughing

Set A — Sitting



The man is sitting



The woman is sitting





The boy is sitting



The girl is sitting



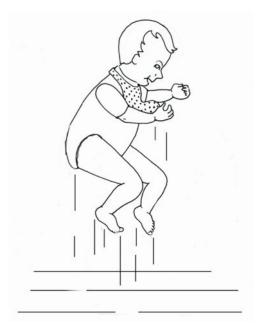
The teddy is sitting



The baby is sitting



Set B — Jumping



The baby is jumping



The woman is jumping



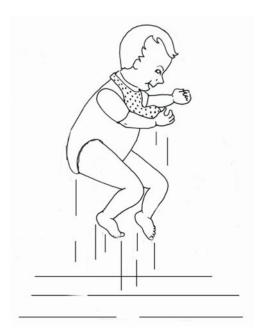
The boy is jumping



The girl is jumping



Set B — Jumping



The baby is jumping



The woman is jumping



The boy is jumping




The girl is jumping








Set B — Walking




The man is walking



The woman is walking





The boy is walking



The girl is walking




The teddy is walking



The baby is walking



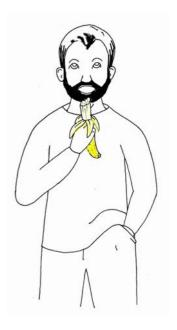
Set C—Eating





The man is eating an apple

The man is eating an orange






The man is eating a banana

The man is eating a carrot



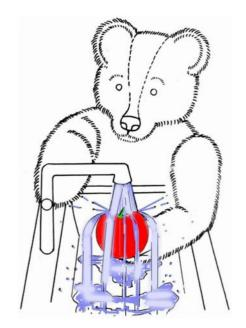




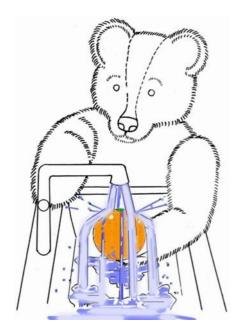


The teddy is eating a banana

Set C — Washing

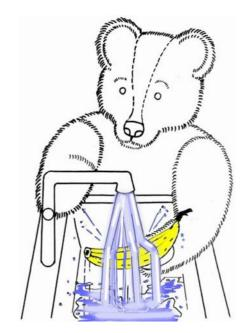


The teddy is washing an apple




The teddy is washing an orange






The teddy is washing a banana



The teddy is washing a carrot



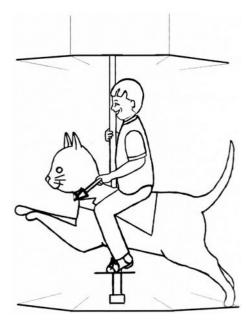
The teddy is washing a spoon



The teddy is washing a cup



Set D — Riding



The boy is riding a cat



The boy is riding a horse




The boy is riding a bike



The baby is riding a bike



Set D — Smelling



The baby is smelling an apple



The baby is smelling a flower



The baby is smelling an orange




The baby is smelling a banana





The baby is smelling a sock



The baby is smelling a carrot

Set E—Kissing



The boy is kissing a cat



The boy is kissing a horse





The boy is kissing a teddy



The boy is kissing a baby



The girl is kissing a baby



Set E—Hugging



The girl is hugging a horse



The girl is hugging a teddy




The girl is hugging a baby



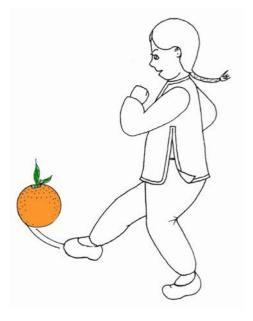
The girl is hugging a cat




Set F—Kicking



The girl is kicking an apple



The girl is kicking an orange




The girl is kicking a ball

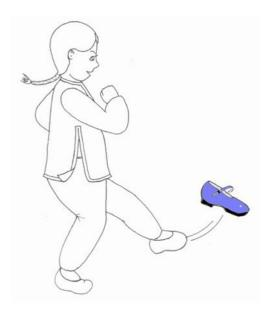


The girl is kicking a cup

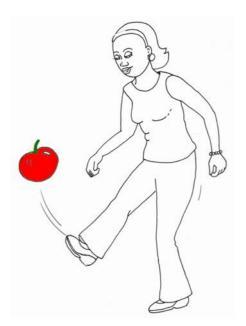




The girl is kicking a train



The girl is kicking a shoe



The woman is kicking an apple



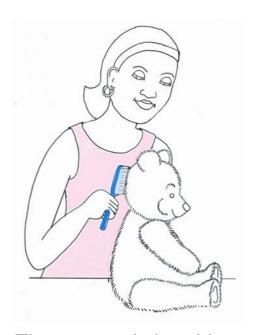
Set F — Brushing



The woman is brushing a cat



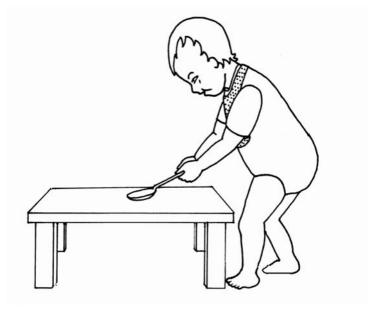
The woman is brushing a horse



The woman is brushing a teddy



Set G — Putting



The baby is putting a spoon on the table




The baby is putting a cup on the table





The baby is putting a flower on the table



The baby is putting a key on the table





The man is putting a phone on the table



The man is putting a spoon on the bed





The man is putting a key on the bed



The man is putting a phone on the bed





The man is putting a flower on the bed



The man is putting a cup on the bed



Set H—Pouring





milk into a shoe



The baby is pouring milk into a box



The baby is pouring juice into a cup





The baby is pouring juice into a shoe



The baby is pouring juice into a box

Set I — Putting



The man is putting a spoon on the bed





The man is putting a cup on the bed



The man is putting a flower on the bed





The man is putting a key on the bed



The baby is putting a phone on the bed



Set I — Putting



The baby is pouring juice into a cup




The baby is pouring juice into a box



The baby is pouring juice into a shoe



Set J—Giving



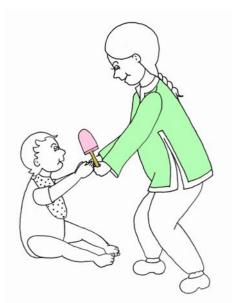
The girl is giving a ball to the baby



The girl is giving a banana to the baby




The girl is giving a phone to the baby

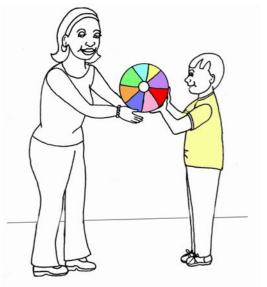


The girl is giving a lolly to the baby





The boy is giving an apple to the baby



The boy is giving a ball to the woman




The boy is giving a banana to the woman




The boy is giving a phone to the woman



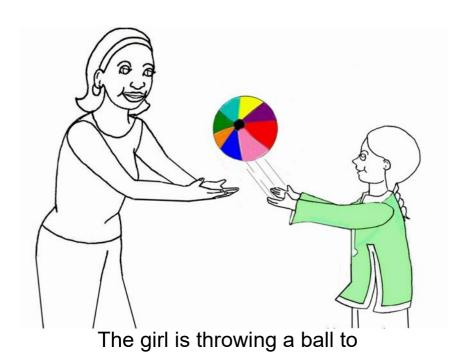


The boy is giving a lolly to the woman



The boy is giving an apple to the woman


Set K — Throwing



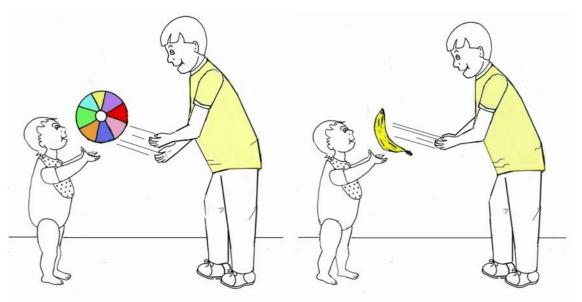
Homework Booklet 16 32

the woman





The girl is throwing a ball to the man



The boy is throwing a ball to the baby

The boy is throwing a banana to the baby





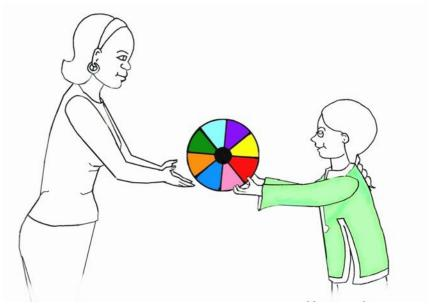
The boy is throwing a banana to the man




The boy is throwing a banana to the woman



Set L — Giving



The girl is giving a ball to the woman

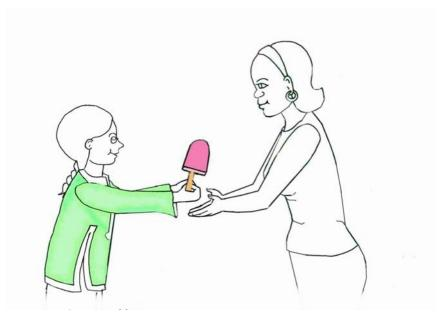


The girl is giving a banana to the woman






The girl is giving a phone to the woman




The girl is giving a lolly to the woman






The girl is giving a lolly to the woman

Set L — Throwing




The boy is throwing a ball to the woman





The boy is throwing a ball to the man



The boy is throwing a ball to the baby



Well Done!

You looked and listened really well

How about a little dance?



Cut out this star and stick it on your track

It goes on number 16. It

looks like this: